U.S. DEPARTMENT OF EDUCATION Education Stabilization Fund

ESF / ESF Reporting / HEER - 556857621 - Year Two - Page 19 - Review

HEER Recipient Reporting Data Collection -Year Two

Submitted: linda.katrinic@baker.edu - 3/6/2023, 5:18:16 PM

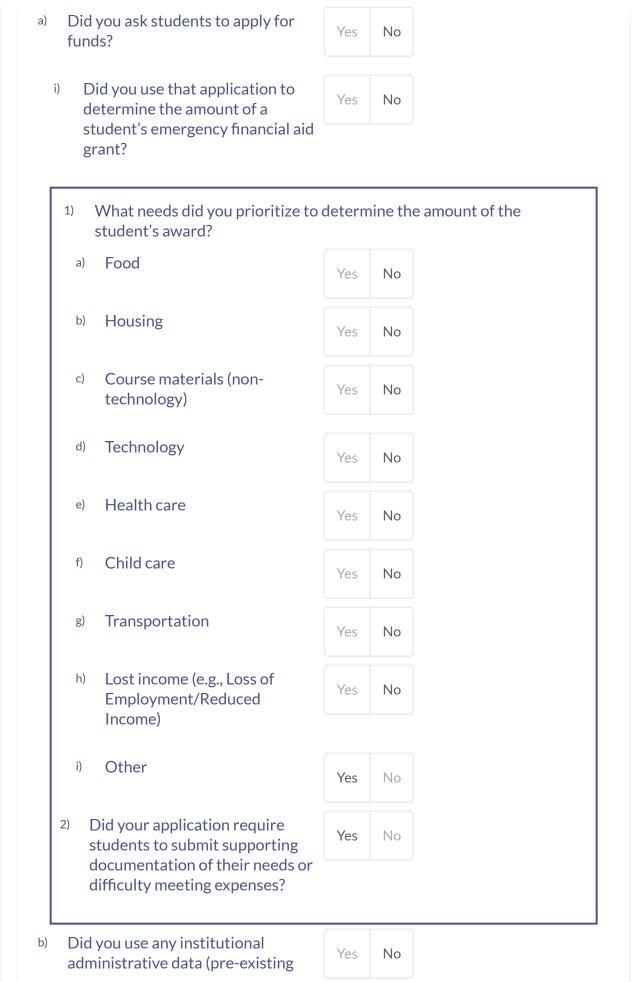
Sen	neral Information			
Ins	stitutions must provide complete	e answers to each c	juestion.	
1)	Institutional Identifiers and Co	ontact Information	:	
a)	Institution Name BAKER COLLEGE	DUNS# 556857621		
b)	Identify the applicable OPEID	(s) for this annual r	eport:	
	opeid 00467300			
c)	Identify the applicable IPEDS	unitid(s) for this an	nual report:	
	Unitid 168847			
d)	For this annual report, please Numbers:	report on these HE	ERF grant PR/Award	
	PR/Award Number (Program) / Award Amoun P425E200809 (Student Aid) / \$15,5			
	PR/Award Number (Program) / Award Amoun P425F201460 (Institutional Portion			
	PR/Award Number (Program) / Award Amoun P425M200268 (Strengthening Insti	^{it} tutions Program) / \$1,5	505,409	
	Did you expend all of your HEE			

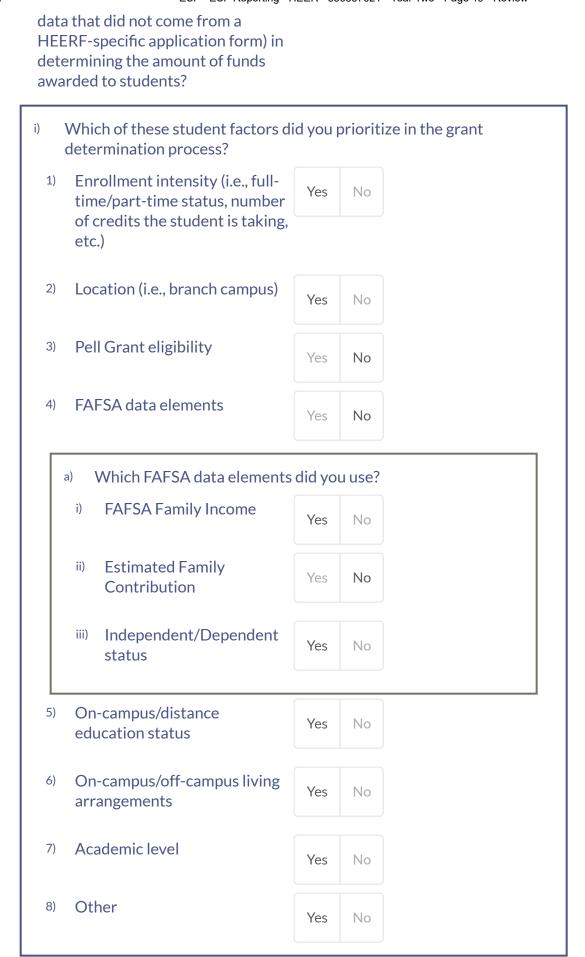
Submitted

end of the reporting period, making this your final annual report?

0)	
3)	Reporting on institution websites:
a)	HEERF quarterly reporting webpage URL:
	Quarterly Reporting URL https://www.baker.edu/cares-act-reporting/
b)	Student Portion Reporting: Provide all active website URLs posted by your campus, or by the institution on behalf of your campus(es), as required by the public posting requirement from the May 13, 2021 notice in the Federal Register for the student portion including any active URLs that provide archived information. Student Portion URL https://www.baker.edu/cares-act-reporting/
	See https://www.federalregister.gov/d/2021-10196.
	300 https://www.jouchunegistel.gov/u/2021 101/0.
c)	Institutional Portion, (a)(1), (a)(2), and (a)(3) reporting: Provide all active website URLs posted by your campus, or by the institution on behalf of your campus(es), as required by the Quarterly Public Reporting Form for (HEERF I, II, III) (a)(1), (a)(2), and (a)(3) Institutional Portion including any active URLs that provide archived information.
c)	Institutional Portion, (a)(1), (a)(2), and (a)(3) reporting: Provide all active website URLs posted by your campus, or by the institution on behalf of your campus(es), as required by the Quarterly Public Reporting Form for (HEERF I, II, III) (a)(1), (a)(2), and (a)(3) Institutional Portion including any active URLs that provide archived information.
c)	Institutional Portion, (a)(1), (a)(2), and (a)(3) reporting: Provide all active website URLs posted by your campus, or by the institution on behalf of your campus(es), as required by the Quarterly Public Reporting Form for (HEERF I, II, III) (a)(1), (a)(2), and (a)(3) Institutional Portion including any active URLs that provide archived information. Institutional Portion URL https://www.baker.edu/cares-act-reporting/

pandemic	ievels					
Strongly disagree	Disagree	Neutral	Agree	Strongly agree	N/A	Unable to Determine
Net price refers to co supplies, and living c scholarships)						uition, fees, books, ol-based grants, merit
c) HEERF ena them with				students enrol net access	led by	providing
Strongly disagree	Disagree	Neutral	Agree	Strongly agree	N/A	Unable to Determine
	g out due t	o pandem		students enrol ed factors by pi		
Strongly disagree	Disagree	Neutral	Agree	Strongly agree	N/A	Unable to Determine
	s at full sa	lary levels		faculty, staff, ei re at risk of un		
Strongly disagree	Disagree	Neutral	Agree	Strongly agree	N/A	Unable to Determine
				nase COVID tes lents and facul		alth screening,
Strongly disagree	Disagree	Neutral	Agree	Strongly agree	N/A	Unable to Determine
d Determinat	ion					
financial aid	grants to s ⁻	tudents a	nd how r	h students rece nuch each stud	lent wo	•





	Did your institution use a specific methodology to calculate award amounts that is captured in a flowchart, set of equations, a	Yes	No	
	formula, or other documentation?			
	Upload PDF/MS Word document in Include screenshots of relevant we		ions, di	irections, or guidance.
	The grantee has uploaded 1 file(s) in resp	oonse to	this qu	estion.
	File Name	Si	ze	Last Modified
	award codes and process for covid- related funds.pdf	18 Ki	35.7 3	4/30/2022, 10:51:14 AM
	Distribution			
6)	How did your institution distribute tl students?	ne emei	gency	financial aid grants to
6)	How did your institution distribute tl	Yes	rgency No	financial aid grants to
6) a)	How did your institution distribute tl students?			financial aid grants to
6) a)	How did your institution distribute tl students? Checks Electronic funds transfer /Direct	Yes	No	financial aid grants to
6) a) b)	How did your institution distribute tl students? Checks Electronic funds transfer /Direct deposit	Yes	No	financial aid grants to
6) a) b)	How did your institution distribute the students? Checks Electronic funds transfer /Direct deposit Debit cards	Yes Yes	No No	financial aid grants to
6) a) b) c) d)	How did your institution distribute the students? Checks Electronic funds transfer /Direct deposit Debit cards Payment apps	Yes Yes Yes	No No No	financial aid grants to
6) a) b) c) d) e)	How did your institution distribute the students? Checks Electronic funds transfer /Direct deposit Debit cards Payment apps	Yes Yes Yes	No No No	financial aid grants to

7)	Did your institution provide any
	instructions, directions, or
	guidance to students (e.g., FAQs)
	about the emergency financial aid
	grants upon disbursement?

Yes	No

Upload PDF/MS Word document instructions, directions, or guidance. Include screenshots of relevant websites

The grantee has uploaded 2 file(s) in response to this question.

File Name	Size	Last Modified
arp communications (website, email).pdf	342.3 KB	5/4/2022, 2:52:49 PM
crrsaa student email messages.pdf	198.3 KB	5/4/2022, 2:52:49 PM

Emergency Grants - Counts, Student, and Institution Funds

8) What percentage of students received emergency grants and how much did students receive in emergency grants by fund type and student type? Note: Institutions must provide complete answers to each question.

a) Complete the following table:

When IPEDS definitions apply (categories labeled with "(IPEDS categories)" in the form), use the same category for each student that is used to report to IPEDS. For the second and third annual HEERF reports (reporting on calendar years 2021 and 2022 in early 2022 and early 2023 respectively), if a student is not reported to IPEDS, for example because they are not enrolled for credit in courses that could lead to an award, then report that student under "Students not categorized in IPEDS." In the fourth, and fifth annual HEERF reports "Students not categorized in IPEDS" will no longer be an option in the form and institutions will need to track all of their students (regardless of if they would be included in IPEDS enrollment counts) and categorize them using the IPEDS classification methodology

Emergency Financial Aid Grants Awarded to Students: Report only disbursements related to Emergency Financial Aid Grants including using those grants to satisfy outstanding accounts. Any disbursements unrelated to Emergency Financial Aid Grants should not be included in the reported expenditures

Number of Students How many students were enrolled? (unduplicated count for the reporting period) Number of Undergraduate₆ full-time₇ Pell grant recipients₈

1,490

Number of Undergraduate₆ full-time₇ Non-Pell grant recipients₉

1,381

Number of Undergraduate₆ part-time Pell grant recipients

1,444

Number of Undergraduate₆ part-time Non-Pell grant recipients

3,082

Number of Graduate full-time recipients

176

Number of Graduate part-time recipients

280

Total number of Students

7,853

Number of HEERF Student Recipients – Emergency Grants to Students (unduplicated) How many students received HEERF emergency financial aid grants? (unduplicated across all HEERF sections)

Number of Undergraduate₆ full-time₇ Pell grant recipients₈

1,479

Number of Undergraduate₆ full-time₇ Non-Pell grant recipients₉

862

Number of Undergraduate₆ part-time Pell grant recipients

1,430

Number of Undergraduate₆ part-time Non-Pell grant recipients

1,049

Number of Graduate full-time recipients

152

Number of Graduate part-time recipients

173

Total number of Students

5,145

HEERF (a)(1) Student Aid Portion Amount Disbursed What was the amount disbursed directly to students as Emergency Financial Aid Grants?

Amount disbursed to Undergraduate₆ full-time₇ Pell grant recipients₈

\$3,931,337.00

Amount disbursed to Undergraduate₆ full-time₇ Non-Pell grant recipients₉

\$1,418,078.00

Amount disbursed to Undergraduate₆ part-time Pell grant recipients

\$3,119,499.00

Amount disbursed to₆ part-time Non-Pell grant recipients

\$1,493,597.00

Amount disbursed to Graduate full-time recipients

\$371,950.00

Amount disbursed to Graduate part-time recipients

PM	ESF - ESF Reporting - HEER - 556857621 - Year Two - Page 19 - Review
	\$ 351,515.00
	Total amount disbursed to Students
	\$10,685,976.00
	HEERF (a)(1) Student Aid Portion Amount Disbursed What was the amount of Emergency Financial Aid Grants applied to satisfy student's outstanding account balance upon receiving affirmative written consent from students to do so? If funds were not used for this purpose, report \$0. Include only amounts that benefited students who directly received Emergency Financial Aid Grants.
	Amount disbursed to Undergraduate ₆ full-time ₇ Pell grant recipients ₈ \$86,583.00
	Amount disbursed to Undergraduate ₆ full-time ₇ Non-Pell grant recipients ₉ \$ 107,885.00
	Amount disbursed to Undergraduate ₆ part-time Pell grant recipients \$ 33,939.00
	Amount disbursed to Undergraduate ₆ part-time Non-Pell grant recipients \$ 110,534.00
	Amount disbursed to Graduate full-time recipients
	\$ 1,400.00
	Amount disbursed to Graduate part-time recipients
	\$ 5,870.00
	Total amount disbursed to Students
	\$346,211.00

HEERF (a)(1) Institutional Portion Amount Disbursed What was the amount disbursed directly to students as Emergency Financial

ESF - ESF Reporting - HEER - 556857621 - Year Two - Page 19 - Review
Aid Grants?
Amount disbursed to Undergraduate_6 full-time_7 Pell grant recipients $_8$
\$ 56,892.00
Amount disbursed to Undergraduate ₆ full-time ₇ Non-Pell grant recipients ₉
\$49,910.00
Amount disbursed to Undergraduate ₆ part-time Pell grant recipients
\$ 67,233.00
Amount disbursed to Undergraduate ₆ part-time Non-Pell grant recipients
\$ 59,161.00
Amount disbursed to Graduate full-time recipients
\$ 0.00
Amount disbursed to Graduate part-time recipients
\$7,620.00
Total amount disbursed to Students
\$240,816.00
HEERF (a)(1) Institutional Portion Amount Disbursed
What was the amount of Emergency Financial Aid Grants applied to satisfy
student's outstanding account balances? If funds were not used for this purpose, report \$0. Include only amounts that benefited students who directly received Emergency Financial Aid Grants.
Amount disbursed to Undergraduate ₆ full-time ₇ Pell grant recipients ₈
\$ 9,532.00
Amount disbursed to Undergraduate ₆ full-time ₇ Non-Pell grant recipients ₉
\$ 20,692.00

Amount disbursed to Undergraduate₆ part-time Pell grant recipients

\$23,010.00

Amount disbursed to Undergraduate₆ part-time Non-Pell grant recipients

\$28,834.00

Amount disbursed to Graduate full-time recipients

\$0.00

Amount disbursed to Graduate part-time recipients

\$798.00

Total amount disbursed to Students

\$82,866.00

⁶For students in both undergraduate and graduate categories, classify as a graduate student.

⁷For students who had multiple enrollment intensities, classify as full-time.

⁸Designate the student as a Pell grant recipient if the student was a Pell grant recipient at any time within the applicable reporting period.

⁹Includes non-FAFSA filers.

Emergency Grants - (a)(2), (a)(3), and (a)(4) Funds

~

8) What percentage of students received emergency grants and how much did students receive in emergency grants by fund type and student type? Note: Institutions must provide complete answers to each question.

a) Complete the following table:

When IPEDS definitions apply (categories labeled with "(IPEDS categories)" in the form), use the same category for each student that is used to report to IPEDS. For the second and third annual HEERF reports (reporting on calendar years 2021 and 2022 in early 2022 and early 2023 respectively), if a student is not reported to IPEDS, for example because they are not enrolled for credit in courses that could lead to an award, then report that student under "Students not categorized in IPEDS." In the fourth, and fifth annual HEERF reports "Students not categorized in IPEDS" will no longer be an option in the form and institutions

ESF - ESF Reporting - HEER - 556857621 - Year Two - Page 19 - Review

will need to track all of their students (regardless of if they would be included in IPEDS enrollment counts) **Emergency Financial Aid Grants Awarded to Students**: Report only disbursements related to and categorize them using the IPEDS classification methodology Emergency Financial Aid Grants including using those grants to satisfy outstanding accounts. Any disbursements unrelated to Emergency Financial Aid Grants should not be included in the reported expenditures

HEERF (a)(2) Amount Disbursed (HBCUs, TCCUs, MSIs, and SIP)

What was the amount disbursed directly to students as Emergency Financial Aid Grants?

If funds were not used for this purpose, report \$0.

Amount disbursed to Undergraduate₆ full-time₇ Pell grant recipients₈

\$0.00

Amount disbursed to Undergraduate₆ full-time₇ Non-Pell grant recipients₉

\$0.00

Amount disbursed to Undergraduate₆ part-time Pell grant recipients

\$0.00

Amount disbursed to Undergraduate₆ part-time Non-Pell grant recipients

\$0.00

Amount disbursed to Graduate full-time recipients

\$0.00

Amount disbursed to Graduate part-time recipients

\$0.00

Total amount disbursed to Students

\$0.00

HEERF (a)(2) Amount Disbursed (HBCUs, TCCUs, MSIs, and SIP) What was the amount of Emergency Financial Aid Grants applied to satisfy student's outstanding account balances? If funds were not used for this purpose, report \$0. Include only amounts that benefited students who directly received Emergency Financial Aid Grants. Amount disbursed to Undergraduate₆ full-time₇ Pell grant recipients₈

\$0.00

Amount disbursed to Undergraduate₆ full-time₇ Non-Pell grant recipients₉

\$0.00

Amount disbursed to Undergraduate₆ part-time Pell grant recipients

\$0.00

Amount disbursed to $\mathsf{Undergraduate}_6\,\mathsf{part}\text{-time}\,\mathsf{Non-Pell}\,\mathsf{grant}\,\mathsf{recipients}$

\$0.00

Amount disbursed to Graduate full-time recipients

\$0.00

Amount disbursed to Graduate part-time recipients

\$0.00

Total amount disbursed to Students

\$0.00

⁶For students in both undergraduate and graduate categories, classify as a graduate student.

⁷Students that are not considered undergraduate or graduate students, for example, non-credit students.

⁸For students who had multiple enrollment intensities, classify as full-time.

⁹Designate the student as a Pell grant recipient if the student was a Pell grant recipient at any time within the applicable reporting period.

Emergency Grants - Min/Max, Calculated Totals, and Averages

8) What percentage of students received emergency grants and how much did students receive in emergency grants by fund type and student type? Note: Institutions must provide complete answers to each question.

a) Complete the following table:

When IPEDS definitions apply (categories labeled with "(IPEDS categories)" in the form), use the same category for each student that is used to report to IPEDS. For the second and third annual HEERF reports (reporting on calendar years 2021 and 2022 in early 2022 and early 2023 respectively), if a student is not reported to IPEDS, for example because they are not enrolled for credit in courses that could lead to an award, then report that student under "Students not categorized in IPEDS." In the third, fourth, and fifth annual HEERF reports "Students not categorized in IPEDS" will no longer be an option in the form and institutions will need to track all of their students (regardless of if they would be included in IPEDS enrollment counts) and categorize them using the IPEDS classification methodology

Emergency Financial Aid Grants Awarded to Students: Report only disbursements related to Emergency Financial Aid Grants including using those grants to satisfy outstanding accounts. Any disbursements unrelated to Emergency Financial Aid Grants should not be included in the reported expenditures

Minimum and maximum award

Minimum (non-zero amount) combined (combined across HEERF funds) amount awarded to any one student who received any HEERF funds.

Amount disbursed to Undergraduate₆ full-time₇ Pell grant recipients₈

\$ 1,100.00

Amount disbursed to Undergraduate₆ full-time₇ Non-Pell grant recipients₉

\$200.00

Amount disbursed to Undergraduate₆ part-time Pell grant recipients

\$500.00

Amount disbursed to Undergraduate₆ part-time Non-Pell grant recipients

\$200.00

Amount disbursed to Graduate full-time recipients

\$300.00

Amount disbursed to Graduate part-time recipients

\$200.00

Overall Minimum

\$200.00

Minimum and maximum award

Maximum combined (combined across HEERF funds) amount awarded to any one student who received any HEERF funds.

Amount disbursed to Undergraduate₆ full-time₇ Pell grant recipients₈

\$8,400.00

Amount disbursed to Undergraduate₆ full-time₇ Non-Pell grant recipients₉

\$8,520.00

Amount disbursed to Undergraduate₆ part-time Pell grant recipients

\$8,400.00

Amount disbursed to Undergraduate₆ part-time Non-Pell grant recipients

\$8,400.00

Amount disbursed to Graduate full-time recipients

\$7,400.00

Amount disbursed to Graduate part-time recipients

\$7,200.00

Overall Maximum

\$8,520.00

HEERF Amount of Grants Disbursed What was the amount of grants disbursed to students through all HEERF funds?

Amount disbursed to Undergraduate₆ full-time₇ Pell grant recipients₈

\$4,084,344.00

Amount disbursed to Undergraduate₆ full-time₇ Non-Pell grant recipients₉

\$1,596,565.00

Amount disbursed to Undergraduate₆ part-time Pell grant recipients

\$3,243,681.00

Amount disbursed to Undergraduate₆ part-time Non-Pell grant recipients

\$1,692,126.00

Amount disbursed to Graduate full-time recipients

\$373,350.00

Amount disbursed to Graduate part-time recipients

\$365,803.00

Total amount disbursed to Students

\$11,355,869.00

Average HEERF Amount Awarded Among students who received HEERF emergency financial aid grants, what was the average award amount per student?

Amount disbursed to Undergraduate₆ full-time₇ Pell grant recipients₈

\$2,761.56

Amount disbursed to Undergraduate₆ full-time₇ Non-Pell grant recipients₉

\$1,852.16

Amount disbursed to Undergraduate₆ part-time Pell grant recipients

\$2,268.31

Amount disbursed to Undergraduate₆ part-time Non-Pell grant recipients

\$1,613.08

Amount disbursed to Graduate full-time recipients

\$2,456.25 Amount disbursed to Graduate part-time recipients

\$2,114.47

Total amount disbursed to Students

\$2,207.17

⁶For students in both undergraduate and graduate categories, classify as a graduate student.

⁷Students that are not considered undergraduate or graduate students, for example, non-credit students.

⁸For students who had multiple enrollment intensities, classify as full-time.

⁹Designate the student as a Pell grant recipient if the student was a Pell grant recipient at any time within the applicable reporting period.

Emergency Grants - Title IV

8) What percentage of students received emergency grants and how much did students receive in emergency grants by fund type and student type? Note: Institutions must provide complete answers to each question.

 b) Among the students enrolled in your institution, how many were NOT Title IV eligible throughout their enrollment during the reporting period? Enrolled Students Not Eligible 2,057

Based on the Department's Final Regulations issued on May 14, 2021 (86 FR 26608, available at https://www.federalregister.gov/d/2021-10190), students are not required to be eligible for Title IV student financial aid in order to receive HEERF emergency financial aid grants. Title IV eligibility for this question is based on the number of students for whom the institution has received an Institutional Student Information Record (ISIR) plus the number of students who completed any alternative form developed by the institution. In reporting these data, students should be classified as Title IV eligible if they were determined to be Title IV eligible at any point during the reporting period.

- The percentage of students enrolled in your institution who were NOT Title IV eligible throughout their enrollment during the reporting period is Percentage of Enrolled Students Not Eligible 26.19%
- c) Among students who received emergency financial aid grants, how many were NOT Title IV eligible throughout their enrollment during the reporting period?

i)	Students Not Eligible Who Received Grants 0 The percentage of students who received emergency financial aid grants
	who were not Title IV eligible throughout their enrollment during the reporting period is Percentage of Students Not Eligible Who Received Grants 0.00%
me	rgency Grants - Race/Ethnicity
8)	What percentage of students received emergency grants and how much did students receive in emergency grants by fund type and student type? Note: Institutions must provide complete answers to each question.
d)	What number of students were enrolled, what number received emergency grants, and how much grant aid did the students receive by IPEDS race/ethnicity categories?
An	nerican Indian or Alaska Native
Enr	olled student count (unduplicated)
39	
	nber of students who received at least one Emergency Financial Aid Grant duplicated)
17	
	at was the total amount of Emergency Financial Aid Grants disbursed to dents through all HEERF funds?
\$41	,305.00
Ave	rage HEERF Amount Awarded
\$2,4	29.71
\$2,4	

л	\sim	0
1		~
-	_	0

79

What was the total amount of Emergency Financial Aid Grants disbursed to students through all HEERF funds?

\$174,000.00

Average HEERF Amount Awarded

\$2,202.53

Black or African American

Enrolled student count (unduplicated)

755

Number of students who received at least one Emergency Financial Aid Grant (unduplicated)

595

What was the total amount of Emergency Financial Aid Grants disbursed to students through all HEERF funds?

\$ 1,496,934.00

Average HEERF Amount Awarded

\$2,515.86

Hispanic/Latino

Enrolled student count (unduplicated)

219

159

What was the total amount of Emergency Financial Aid Grants disbursed to students through all HEERF funds?

\$355,975.00

Average HEERF Amount Awarded

\$2,238.84

Native Hawaiian or Other Pacific Islander

Enrolled student count (unduplicated)

9

Number of students who received at least one Emergency Financial Aid Grant (unduplicated)

7

What was the total amount of Emergency Financial Aid Grants disbursed to students through all HEERF funds?

\$ 9,800.00

Average HEERF Amount Awarded

\$1,400.00

White

Enrolled student count (unduplicated)

5,948

3,789

What was the total amount of Emergency Financial Aid Grants disbursed to students through all HEERF funds?

\$8,091,097.00

Average HEERF Amount Awarded

\$2,135.42

Two or more races

Enrolled student count (unduplicated)

620

Number of students who received at least one Emergency Financial Aid Grant (unduplicated)

471

What was the total amount of Emergency Financial Aid Grants disbursed to students through all HEERF funds?

\$1,136,158.00

Average HEERF Amount Awarded

\$2,412.23

Race/ethnicity unknown

Enrolled student count (unduplicated)

140

28

What was the total amount of Emergency Financial Aid Grants disbursed to students through all HEERF funds?

\$50,600.00

Average HEERF Amount Awarded

\$1,807.14

Nonresident alien

Enrolled student count (unduplicated)

0

Number of students who received at least one Emergency Financial Aid Grant (unduplicated)

0

What was the total amount of Emergency Financial Aid Grants disbursed to students through all HEERF funds?

\$0.00

Average HEERF Amount Awarded

Students not categorized in IPEDS

Enrolled student count (unduplicated)

0

0

What was the total amount of Emergency Financial Aid Grants disbursed to students through all HEERF funds?

\$0.00

Average HEERF Amount Awarded

Emergency Grants - Gender and Age

- 8) What percentage of students received emergency grants and how much did students receive in emergency grants by fund type and student type? Note: Institutions must provide complete answers to each question.
- e) What number of students were enrolled, what number received emergency grants, and how much grant aid did the students receive by IPEDS gender categories?

Men

Enrolled student count (unduplicated)

2,211

Number of students who received at least one Emergency Financial Aid Grant (unduplicated)

1,185

What was the total amount of grants disbursed to students through all HEERF funds?

\$2,381,292.00

ゝ

Average HEERF Amount Awarded

\$2,009.53

Women

Enrolled student count (unduplicated)

5,642

Number of students who received at least one Emergency Financial Aid Grant (unduplicated)

3,960

What was the total amount of grants disbursed to students through all HEERF funds?

\$8,974,577.00

Average HEERF Amount Awarded

\$2,266.31

Students not categorized in IPEDS

Enrolled student count (unduplicated)

0

Number of students who received at least one Emergency Financial Aid Grant (unduplicated)

0

What was the total amount of grants disbursed to students through all HEERF funds?

\$0.00

Average HEERF Amount Awarded

f) What number of students were enrolled, what number received emergency grants and how much grant aid did the students receive by IPEDS age categories?

Institutions should follow IPEDS Fall enrollment guidelines (https://nces.ed.gov/ipeds/use-the-data/surveycomponents/8/fall-enrollment) for when to capture a student's age. For example, institutions operating on a traditional academic year calendar (semester, trimester, quarter, or 4-1-4) report Fall enrollment as of the institution's official fall reporting date or October 15. Institutions operating on a calendar that differs by program or that enrolls students on a continuous basis (referred to as program reporters) report Fall enrollment as students enrolled any time during the period August 1 and October 31.

Ages 25 and older

Enrolled student count (unduplicated)

3,825

Number of students who received at least one Emergency Financial Aid Grant (unduplicated)

2,906

What was the total amount of grants disbursed to students through all HEERF funds?

\$7,030,010.00

Average HEERF Amount Awarded

\$2,419.14

Ages 24 and younger

Enrolled student count (unduplicated)

4,028

Number of students who received at least one Emergency Financial Aid Grant (unduplicated)

	40 hat was the total amount of grants disbursed to students through all HEERI hds?
\$4	325,859.00
Av	erage HEERF Amount Awarded
\$1	931.19
	ge not available in administrative records (e.g., IPEDS, FAFSA c.)
En	rolled student count (unduplicated)
0	
	mber of students who received at least one Emergency Financial Aid Grant aduplicated)
0	
	nat was the total amount of grants disbursed to students through all HEERI nds?
\$0	00
Av	erage HEERF Amount Awarded
Av	erage HEERF Amount Awarded
Αν	erage HEERF Amount Awarded
	erage HEERF Amount Awarded itutional Expenditures
nst	itutional Expenditures

plant, academic programs, residential programs, future institutional aid)?

2) If yes, provide the amount designated for a specific purpose or budget objective by calendar year and HEERF program fund

(a)(1) Institutional Portion

Calendar year 2022 \$ 5,943,055.00

Calendar year 2023 **\$ 0.00**

(a)(2) HBCUs, TCCUs, MSIs, SIP

Calendar year 2022 \$ 726,217.00

Calendar year 2023 **\$ 0.00**

(a)(3) FIPSE and SAIHE

Calendar year 2022 \$ 0.00

Calendar year 2023 **\$ 0.00**

b) Provide the total amount of HEERF funds expended during the reporting period on each of the following categories:

Providing additional Emergency Financial Aid Grants to students.

Amount in (a)(1) institutional d...Amount in (a)(2) dollars, if appli...Amount in (a)(3) dollars, if appli...\$240,816.00\$0.00\$0.00

Explanatory Notes

Funds used to provide Emergency grants to students under same rules as student grant portion. Amount reflects funds that were disbursed directly to students during the 2021 reporting period.

Using Emergency Financial Aid Grants to cover student outstanding account balances for costs such as debt forgiveness, room, board, tuition, or fees.

Amount in (a)(1) institutional d	Amount in (a)(2) dollars, if appli	Amount in (a)(3) dollars, if appli
\$82,866.00	\$0.00	\$0.00

Explanatory Notes

Funds used to provide Emergency grants to students under same rules as student grant portion. Amount reflects funds that were applied to student's balance during the 2021 reporting period.

Indirect cost recovery/facilities and administrative costs charged on the grants.

\$0.00 \$0.00 \$0.00 \$0.00 Explanatory Notes N/A Covering the cost of providing additional technology hardware to students, such as laptops or tablets, or covering the added cost of technology fees. Amount in (a)(1) institutional d Anount in (a)(1) institutional d Amount in (a)(2) dollars, if appli Amount in (a)(3) dollars, if appli \$0.00 \$0.00 \$0.00 Explanatory Notes N/A N/A Providing or subsidizing the costs of high-speed internet to students or faculty to transition to an online environment. Amount in (a)(1) institutional d Amount in (a)(2) dollars, if appli \$0.00 \$0.00 Explanatory Notes N/A N/A Subsidizing off-campus housing costs due to dormitory closures or decisions to limit housing to one student per room; subsidizing housing costs to reduce housing density; paying for hotels or other off-campus housing for students who need to be isolated; paying travel expenses for students who need to leave campus early due to coronavirus infections or campus interruptions. Amount in (a)(1) institutional d Amount in (a)(2) dollars, if appli \$0.00 \$0.00 \$0.00 Explanatory Notes N/A M/A Subsidiz	ES	SF - ESF Reporting - HEER - 55685	57621 - Year Two - Page 19 - Review
N/A Covering the cost of providing additional technology hardware to students, such as laptops or tablets, or covering the added cost of technology fees. Amount in (a)(1) institutional d Amount in (a)(2) dollars, if appli \$0.00 \$0.00 Explanatory Notes N/A Providing or subsidizing the costs of high-speed internet to students or faculty to transition to an online environment. Amount in (a)(1) institutional d Amount in (a)(2) dollars, if appli \$0.00 \$0.00 Subsidizing off-campus housing costs due to dormitory closures or decisions to limit housing to one student per room; subsidizing housing costs to reduce housing density; paying for hotels or other off-campus housing for students who need to be isolated; paying travel expenses for students who need to be ave campus early due to coronavirus infections or campus interruptions. Amount in (a)(1) institutional d Amount in (a)(2) dollars, if appli \$0.00 \$0.00 Subsidizing off-campus housing costs due to dormitory closures or decisions to limit housing to one student per room; subsidizing housing costs to reduce housing density; paying for hotels or other off-campus housing for students who need to be ave campus early due to coronavirus infections or campus interruptions. Amount in (a)(1) institutional d Amount in (a)(2) dollars, if appli \$0.00 \$0.00 \$0.00 Explanatory Notes	Amount in (a)(1) institutional d \$ 0.00		
Covering the cost of providing additional technology hardware to students, such as laptops or tablets, or covering the added cost of technology fees. Amount in (a)(1) institutional d Amount in (a)(2) dollars, if appli Amount in (a)(3) dollars, if appli \$0.00 \$0.00 \$0.00 Explanatory Notes N/A Providing or subsidizing the costs of high-speed internet to students or faculty to transition to an online environment. Amount in (a)(1) institutional d Amount in (a)(2) dollars, if appli \$0.00 Explanatory Notes N/A Subsidizing off-campus housing costs due to dormitory closures or decisions to limit housing to one student per room; subsidizing housing costs to reduce housing density; paying for hotels or other off-campus housing for students who need to be isolated; paying travel expenses for students who need to leave campus early due to coronavirus infections or campus interruptions. Amount in (a)(1) institutional d Amount in (a)(2) dollars, if appli \$0.00 Explanatory Notes N/A Subsidizing off-campus housing costs due to dormitory closures or decisions to limit housing to one student per room; subsidizing housing costs to reduce housing density; paying for hotels or other off-campus housing for students who need to leave campus early due to coronavirus infections or campus interruptions. Amount in (a)(1) institutional d Amount in (a)(2) dollars, if appli \$0.00 Explanatory Notes N/A Subsidizing food service to reduce density in eating facilities, to provide pre-packaged meals, or to add hours to food service	Explanatory Notes		
students, such as laptops or tablets, or covering the added cost of technology fees. Amount in (a)(1) institutional d Amount in (a)(2) dollars, if appli \$0.00 Explanatory Notes N/A Providing or subsidizing the costs of high-speed internet to students or faculty to transition to an online environment. Amount in (a)(1) institutional d Amount in (a)(2) dollars, if appli \$0.00 Explanatory Notes N/A Subsidizing off-campus housing costs due to dormitory closures or decisions to limit housing to one student per room; subsidizing housing costs to reduce housing density; paying for hotels or other off-campus housing for students who need to be isolated; paying travel expenses for students who need to leave campus early due to coronavirus infections or campus interruptions. Amount in (a)(1) institutional d Amount in (a)(2) dollars, if appli \$0.00 Explanatory Notes N/A Subsidizing off-campus housing costs due to dormitory closures or decisions to limit housing to one student per room; subsidizing housing costs to reduce housing density; paying for hotels or other off-campus housing for students who need to be isolated; paying travel expenses for students who need to leave campus early due to coronavirus infections or campus interruptions. Amount in (a)(1) institutional d Amount in (a)(2) dollars, if appli \$0.00 Explanatory Notes N/A Subsidizing food service to reduce density in eating facilities, to provide pre-packaged meals, or to add hours to food service	N/A		
students, such as laptops or tablets, or covering the added cost of technology fees. Amount in (a)(1) institutional d Amount in (a)(2) dollars, if appli Mmount in (a)(3) dollars, if appli \$0.00 \$0.00 \$0.00 Explanatory Notes N/A N/A Amount in (a)(1) institutional d Amount in (a)(2) dollars, if appli Amount in (a)(1) institutional d Amount in (a)(2) dollars, if appli Amount in (a)(3) dollars, if appli Subsidizing off-campus housing costs due to dormitory closures or decisions to limit housing to one student per room; subsidizing housing costs to reduce housing density; paying for hotels or other off-campus housing for students who need to be isolated; paying travel expenses for students who need to leave campus early due to coronavirus infections or campus interruptions. Amount in (a)(1) institutional d Amount in (a)(2) dollars, if appli \$0.00 \$0.00 Subsidizing off-campus housing costs due to dormitory closures or decisions to limit housing to one student per room; subsidizing housing costs to reduce housing density; paying for hotels or other off-campus housing for students who need to be isolated; paying travel expenses for students who need to leave campus early due to coronavirus infections or campus interruptions. Amount in (a)(1) institutional d Amount in (a)(2) dollars, if appli \$0.00 \$0.00 Explanatory Notes \$0.00 N/A \$			
students, such as laptops or tablets, or covering the added cost of technology fees. Amount in (a)(1) institutional d Amount in (a)(2) dollars, if appli Mmount in (a)(3) dollars, if appli \$0.00 \$0.00 \$0.00 Explanatory Notes N/A N/A Amount in (a)(1) institutional d Amount in (a)(2) dollars, if appli Amount in (a)(1) institutional d Amount in (a)(2) dollars, if appli Amount in (a)(3) dollars, if appli Subsidizing off-campus housing costs due to dormitory closures or decisions to limit housing to one student per room; subsidizing housing costs to reduce housing density; paying for hotels or other off-campus housing for students who need to be isolated; paying travel expenses for students who need to leave campus early due to coronavirus infections or campus interruptions. Amount in (a)(1) institutional d Amount in (a)(2) dollars, if appli \$0.00 \$0.00 Subsidizing off-campus housing costs due to dormitory closures or decisions to limit housing to one student per room; subsidizing housing costs to reduce housing density; paying for hotels or other off-campus housing for students who need to be isolated; paying travel expenses for students who need to leave campus early due to coronavirus infections or campus interruptions. Amount in (a)(1) institutional d Amount in (a)(2) dollars, if appli \$0.00 \$0.00 Explanatory Notes \$0.00 N/A \$			11
students, such as laptops or tablets, or covering the added cost of technology fees. Amount in (a)(1) institutional d Amount in (a)(2) dollars, if appli Mmount in (a)(3) dollars, if appli \$0.00 \$0.00 \$0.00 Explanatory Notes N/A N/A Amount in (a)(1) institutional d Amount in (a)(2) dollars, if appli Amount in (a)(1) institutional d Amount in (a)(2) dollars, if appli Amount in (a)(3) dollars, if appli Subsidizing off-campus housing costs due to dormitory closures or decisions to limit housing to one student per room; subsidizing housing costs to reduce housing density; paying for hotels or other off-campus housing for students who need to be isolated; paying travel expenses for students who need to leave campus early due to coronavirus infections or campus interruptions. Amount in (a)(1) institutional d Amount in (a)(2) dollars, if appli \$0.00 \$0.00 Subsidizing off-campus housing costs due to dormitory closures or decisions to limit housing to one student per room; subsidizing housing costs to reduce housing density; paying for hotels or other off-campus housing for students who need to be isolated; paying travel expenses for students who need to leave campus early due to coronavirus infections or campus interruptions. Amount in (a)(1) institutional d Amount in (a)(2) dollars, if appli \$0.00 \$0.00 Explanatory Notes \$0.00 N/A \$			
\$0.00 \$0.00 \$0.00 \$0.00 Explanatory Notes N/A Providing or subsidizing the costs of high-speed internet to students or faculty to transition to an online environment. Amount in (a)(1) institutional d Amount in (a)(2) dollars, if appli \$0.00 \$0.00 Explanatory Notes N/A Subsidizing off-campus housing costs due to dormitory closures or decisions to limit housing to one student per room; subsidizing housing costs to reduce housing density; paying for hotels or other off-campus housing for students who need to be isolated; paying travel expenses for students who need to leave campus early due to coronavirus infections or campus interruptions. Amount in (a)(1) institutional d Amount in (a)(2) dollars, if appli \$0.00 \$0.00 Subsidizing off-campus housing costs due to dormitory closures or decisions to limit housing to one student per room; subsidizing housing costs to reduce housing density; paying for hotels or other off-campus housing for students who need to leave campus early due to coronavirus infections or campus interruptions. Amount in (a)(1) institutional d Amount in (a)(2) dollars, if appli \$0.00 \$0.00 \$0.00 \$0.00 Subsidizing food service to reduce density in eating facilities, to provide pre-packaged meals, or to add hours to food service	•		•
N/A Providing or subsidizing the costs of high-speed internet to students or faculty to transition to an online environment. Amount in (a)(1) institutional d Amount in (a)(2) dollars, if appli \$0.00 \$0.00 Explanatory Notes N/A Subsidizing off-campus housing costs due to dormitory closures or decisions to limit housing to one student per room; subsidizing housing costs to reduce housing density; paying for hotels or other off-campus housing for students who need to be isolated; paying travel expenses for students who need to leave campus early due to coronavirus infections or campus interruptions. Amount in (a)(1) institutional d Amount in (a)(2) dollars, if appli \$0.00 \$0.00 Explanatory Notes N/A			
N/A Providing or subsidizing the costs of high-speed internet to students or faculty to transition to an online environment. Amount in (a)(1) institutional d Amount in (a)(2) dollars, if appli \$0.00 \$0.00 Explanatory Notes N/A Subsidizing off-campus housing costs due to dormitory closures or decisions to limit housing to one student per room; subsidizing housing costs to reduce housing density; paying for hotels or other off-campus housing for students who need to be isolated; paying travel expenses for students who need to leave campus early due to coronavirus infections or campus interruptions. Amount in (a)(1) institutional d Amount in (a)(2) dollars, if appli \$0.00 \$0.00 Explanatory Notes N/A			
Providing or subsidizing the costs of high-speed internet to students or faculty to transition to an online environment. Amount in (a)(1) institutional d Amount in (a)(2) dollars, if appli Amount in (a)(3) dollars, if appli \$0.00 \$0.00 \$0.00 \$0.00 Explanatory Notes N/A Subsidizing off-campus housing costs due to dormitory closures or decisions to limit housing to one student per room; subsidizing housing costs to reduce housing density; paying for hotels or other off-campus housing for students who need to be isolated; paying travel expenses for students who need to leave campus early due to coronavirus infections or campus interruptions. Amount in (a)(1) institutional d Amount in (a)(2) dollars, if appli Amount in (a)(3) dollars, if appli \$0.00 \$0.00 \$0.00			
or faculty to transition to an online environment. Amount in (a)(1) institutional d Amount in (a)(2) dollars, if appli Amount in (a)(3) dollars, if appli \$0.00 \$0.00 \$0.00 Explanatory Notes N/A Subsidizing off-campus housing costs due to dormitory closures or decisions to limit housing to one student per room; subsidizing housing costs to reduce housing density; paying for hotels or other off-campus housing for students who need to be isolated; paying travel expenses for students who need to leave campus early due to coronavirus infections or campus interruptions. Amount in (a)(1) institutional d Amount in (a)(2) dollars, if appli \$0.00 \$0.00 \$0.00 Explanatory Notes N/A Subsidizing food service to reduce density in eating facilities, to provide pre-packaged meals, or to add hours to food service			
or faculty to transition to an online environment. Amount in (a)(1) institutional d Amount in (a)(2) dollars, if appli Amount in (a)(3) dollars, if appli \$0.00 \$0.00 \$0.00 Explanatory Notes N/A Subsidizing off-campus housing costs due to dormitory closures or decisions to limit housing to one student per room; subsidizing housing costs to reduce housing density; paying for hotels or other off-campus housing for students who need to be isolated; paying travel expenses for students who need to leave campus early due to coronavirus infections or campus interruptions. Amount in (a)(1) institutional d Amount in (a)(2) dollars, if appli \$0.00 \$0.00 \$0.00 Explanatory Notes N/A Subsidizing food service to reduce density in eating facilities, to provide pre-packaged meals, or to add hours to food service			1,
or faculty to transition to an online environment. Amount in (a)(1) institutional d Amount in (a)(2) dollars, if appli Amount in (a)(3) dollars, if appli \$0.00 \$0.00 \$0.00 Explanatory Notes N/A Subsidizing off-campus housing costs due to dormitory closures or decisions to limit housing to one student per room; subsidizing housing costs to reduce housing density; paying for hotels or other off-campus housing for students who need to be isolated; paying travel expenses for students who need to leave campus early due to coronavirus infections or campus interruptions. Amount in (a)(1) institutional d Amount in (a)(2) dollars, if appli \$0.00 \$0.00 \$0.00 Explanatory Notes N/A Subsidizing food service to reduce density in eating facilities, to provide pre-packaged meals, or to add hours to food service			
or faculty to transition to an online environment. Amount in (a)(1) institutional d Amount in (a)(2) dollars, if appli Amount in (a)(3) dollars, if appli \$0.00 \$0.00 \$0.00 Explanatory Notes N/A Subsidizing off-campus housing costs due to dormitory closures or decisions to limit housing to one student per room; subsidizing housing costs to reduce housing density; paying for hotels or other off-campus housing for students who need to be isolated; paying travel expenses for students who need to leave campus early due to coronavirus infections or campus interruptions. Amount in (a)(1) institutional d Amount in (a)(2) dollars, if appli \$0.00 \$0.00 \$0.00 Explanatory Notes N/A Subsidizing food service to reduce density in eating facilities, to provide pre-packaged meals, or to add hours to food service			
\$ 0.00 \$ 0.00 \$ 0.00 Explanatory Notes N/A Subsidizing off-campus housing costs due to dormitory closures or decisions to limit housing to one student per room; subsidizing housing costs to reduce housing density; paying for hotels or other off-campus housing for students who need to be isolated; paying travel expenses for students who need to leave campus early due to coronavirus infections or campus interruptions. Amount in (a)(1) institutional d Amount in (a)(2) dollars, if appli \$ 0.00 \$ 0.00 Explanatory Notes \$ 0.00 N/A \$ 0.00	-	• • •	
\$ 0.00 \$ 0.00 \$ 0.00 Explanatory Notes N/A Subsidizing off-campus housing costs due to dormitory closures or decisions to limit housing to one student per room; subsidizing housing costs to reduce housing density; paying for hotels or other off-campus housing for students who need to be isolated; paying travel expenses for students who need to leave campus early due to coronavirus infections or campus interruptions. Amount in (a)(1) institutional d Amount in (a)(2) dollars, if appli \$ 0.00 \$ 0.00 Explanatory Notes \$ 0.00 N/A \$ 0.00	Amount in (a)(1) institutional d	I Amount in (a)(2) dollars, if app	li Amount in (a)(3) dollars, if appli
N/A Subsidizing off-campus housing costs due to dormitory closures or decisions to limit housing to one student per room; subsidizing housing costs to reduce housing density; paying for hotels or other off-campus housing for students who need to be isolated; paying travel expenses for students who need to leave campus early due to coronavirus infections or campus interruptions. Amount in (a)(1) institutional d Amount in (a)(2) dollars, if appli Amount in (a)(3) dollars, if appli \$ 0.00 \$ 0.00 \$ 0.00 Explanatory Notes N/A Subsidizing food service to reduce density in eating facilities, to provide pre-packaged meals, or to add hours to food service	\$ 0.00	\$ 0.00	\$0.00
N/A Subsidizing off-campus housing costs due to dormitory closures or decisions to limit housing to one student per room; subsidizing housing costs to reduce housing density; paying for hotels or other off-campus housing for students who need to be isolated; paying travel expenses for students who need to leave campus early due to coronavirus infections or campus interruptions. Amount in (a)(1) institutional d Amount in (a)(2) dollars, if appli Amount in (a)(3) dollars, if appli \$ 0.00 \$ 0.00 \$ 0.00 Explanatory Notes N/A Subsidizing food service to reduce density in eating facilities, to provide pre-packaged meals, or to add hours to food service			
Subsidizing off-campus housing costs due to dormitory closures or decisions to limit housing to one student per room; subsidizing housing costs to reduce housing density; paying for hotels or other off-campus housing for students who need to be isolated; paying travel expenses for students who need to leave campus early due to coronavirus infections or campus interruptions. Amount in (a)(1) institutional d Amount in (a)(2) dollars, if appli Amount in (a)(3) dollars, if appli \$0.00 \$0.00 \$0.00	Explanatory Notes		
decisions to limit housing to one student per room; subsidizing housing costs to reduce housing density; paying for hotels or other off-campus housing for students who need to be isolated; paying travel expenses for students who need to leave campus early due to coronavirus infections or campus interruptions. Amount in (a)(1) institutional d Amount in (a)(2) dollars, if appli Amount in (a)(3) dollars, if appli \$ 0.00	N/A		
decisions to limit housing to one student per room; subsidizing housing costs to reduce housing density; paying for hotels or other off-campus housing for students who need to be isolated; paying travel expenses for students who need to leave campus early due to coronavirus infections or campus interruptions. Amount in (a)(1) institutional d Amount in (a)(2) dollars, if appli Amount in (a)(3) dollars, if appli \$ 0.00			
housing costs to reduce housing density; paying for hotels or other off-campus housing for students who need to be isolated; paying travel expenses for students who need to leave campus early due to coronavirus infections or campus interruptions. Amount in (a)(1) institutional d Amount in (a)(2) dollars, if appli Amount in (a)(3) dollars, if appli \$ 0.00 \$ 0.00 \$ 0.00 Explanatory Notes N/A Subsidizing food service to reduce density in eating facilities, to provide pre-packaged meals, or to add hours to food service	Subsidizing off-cam	pus housing costs due to	o dormitory closures or
off-campus housing for students who need to be isolated; paying travel expenses for students who need to leave campus early due to coronavirus infections or campus interruptions. Amount in (a)(1) institutional d Amount in (a)(2) dollars, if appli Amount in (a)(3) dollars, if appli \$ 0.00 \$ 0.00 \$ 0.00 Explanatory Notes N/A Subsidizing food service to reduce density in eating facilities, to provide pre-packaged meals, or to add hours to food service	decisions to limit ho	using to one student per	room; subsidizing
travel expenses for students who need to leave campus early due to coronavirus infections or campus interruptions. Amount in (a)(1) institutional d Amount in (a)(2) dollars, if appli Amount in (a)(3) dollars, if appli \$0.00 \$0.00 \$0.00 Explanatory Notes N/A Subsidizing food service to reduce density in eating facilities, to provide pre-packaged meals, or to add hours to food service	housing costs to red	uce housing density; pay	ying for hotels or other
coronavirus infections or campus interruptions. Amount in (a)(1) institutional d Amount in (a)(2) dollars, if appli Amount in (a)(3) dollars, if appli \$ 0.00 \$ 0.00 \$ 0.00 Explanatory Notes N/A Subsidizing food service to reduce density in eating facilities, to provide pre-packaged meals, or to add hours to food service	off-campus housing	for students who need t	o be isolated; paying
Amount in (a)(1) institutional d Amount in (a)(2) dollars, if appli Amount in (a)(3) dollars, if appli \$0.00 \$0.00 \$0.00 Explanatory Notes N/A Subsidizing food service to reduce density in eating facilities, to provide pre-packaged meals, or to add hours to food service	travel expenses for s	students who need to lea	ave campus early due to
\$ 0.00 \$ 0.00 \$ 0.00 Explanatory Notes N/A Subsidizing food service to reduce density in eating facilities, to provide pre-packaged meals, or to add hours to food service	coronavirus infectio	ns or campus interruption	ons.
N/A Subsidizing food service to reduce density in eating facilities, to provide pre-packaged meals, or to add hours to food service	Amount in (a)(1) institutional d		
N/A Subsidizing food service to reduce density in eating facilities, to provide pre-packaged meals, or to add hours to food service			
N/A Subsidizing food service to reduce density in eating facilities, to provide pre-packaged meals, or to add hours to food service	Explanatory Notes		
provide pre-packaged meals, or to add hours to food service			
provide pre-packaged meals, or to add hours to food service			
provide pre-packaged meals, or to add hours to food service			11
provide pre-packaged meals, or to add hours to food service			
provide pre-packaged meals, or to add hours to food service			
	Cubaidinina for a la co		a acting for iliting to
	-		
	provide pre-package		s to food service

ESF -	ESF Reporting	- HEER -	- 556857621	- Year	Two -	Page	19 -	 Review

Amount in (a)(1) institutional d... \$ 0.00 Explanatory Notes N/A Amount in (a)(2) dollars, if appli... **\$ 0.00**

Amount in (a)(3) dollars, if appli... \$ 0.00

/

Costs related to operating additional class sections to enable social distancing, such as those for hiring more instructors and increasing campus hours of operations.

Amount in (a)(1) institutional dAmount in (a)(2) dollars, if appliAmount in (a)(3) dollars, if app\$ 0.00\$ 0.00\$ 0.00	
---	--

Explanatory Notes

N/A

Campus safety and operations.

Including costs or expenses related to the disinfecting and cleaning of dorms and other campus facilities, purchases of personal protective equipment (PPE), purchases of cleaning supplies, adding personnel to increase the frequency of cleaning, the reconfiguration of facilities to promote social distancing, etc.

Amount in (a)(1) institutional d	Amount in (a)(2) dollars, if appli
\$ 124,122.00	\$ 0.00

Amount in (a)(3) dollars, if appli... \$ 0.00

Explanatory Notes Funds used to disinfect campus facilities and to purchase PPS

Purchasing, leasing, or renting additional instructional equipment and supplies (such as laboratory equipment or computers) to reduce the number of students sharing equipment or supplies during a single class period and to provide time for disinfection between uses.

	Amount in (a)(3) dollars, if appli \$ 0.00

Explanatory	Notes
NA	

Purchasing faculty and staff training in online instruction; or paying additional funds to staff who are providing training in addition to their regular job responsibilities.

\$ 0.00 Explanatory Notes NA	Amount in (a)(2) dollars, if appli \$ 0.00	Amount in (a)(3) dollars, if appli \$ 0.00
enable distance learnin	renting additional equip ng, or upgrading campus rks to parking lots or pub	wi-fi access or
Amount in (a)(1) institutional d 30,660.00	Amount in (a)(2) dollars, if appli \$ 0.00	Amount in (a)(3) dollars, if appli \$ 0.00
Explanatory Notes Funds used to purchase	software to facilitate distan	ce learning
coronavirus in accorda	e-based practices to mor ince with public health gu	
incluaing funding to cover the co		
Amount in (a)(1) institutional d	Amount in (a)(2) dollars, if appli \$ 26,790.00	Amount in (a)(3) dollars, if appli \$ 0.00
Amount in (a)(1) institutional d \$ 82,300.00 Explanatory Notes	Amount in (a)(2) dollars, if appli	\$0.00
Amount in (a)(1) institutional d \$ 82,300.00 Explanatory Notes Funds used to purchase kits Conducting direct outr opportunity to receive unemployment of a far	Amount in (a)(2) dollars, if appli \$ 26,790.00	\$ 0.00 hitizing, COVID 19 test licants about the ht due to the recent dent student, or other
Amount in (a)(1) institutional d \$82,300.00 Explanatory Notes Funds used to purchase kits Conducting direct outr opportunity to receive unemployment of a far circumstances, describ	Amount in (a)(2) dollars, if appli \$ 26,790.00 PPE Equipment, campus Sar reach to financial aid app a financial aid adjustmer nily member or indepenc	\$ 0.00 hitizing, COVID 19 test licants about the ht due to the recent dent student, or other

 Amount in (a)(1) institutional d...
 Amount in (a)(2) dollars, if appli...
 Amount in (a)(3) dollars, if appli...

 \$ 11,452,713.00
 \$ 567,331.00
 \$ 0.00

1:32 PM		ESF	- ESF Reporting - HEER -	556857621 - Year Two - P	Page 19 - Review			
	Explanator Funds us	Explanatory Notes Funds used for lost revenue for Tuition, Dorm, and unpaid student accounts						
		(1) institutional d	stitutional Portior	n funds.				
	Explanato	ry Notes	ampus closure and dis	stution				
	Keimbu	5c wages for ca			/			
	Other us	ses of (a)(2) or	(a)(3) funds, if app	licable.				
			Amount in (a)(2) dollars, \$ 0.00	if appli Amount in (a)(\$ 0.00	3) dollars, if appli			
	Explanator N/A	ry Notes						
	Annual I	nstitutional E	xpenditures for ea	ch Program				
	Amount in (a) \$12,894,2	(1) institutional d 58.00	Amount in (a)(2) dollars, \$594,121.00	if appli Amount in (a)(\$0.00	3) dollars, if appli			
	Total of I	nstitutional A	nnual Expenditure	es				
	Amount in all \$13,488,3	institutional dollars 79.00						
Lost	t Revenue					^		
c)	from each o	of the followin	ne lost revenue rep ng sources: described in Question 3 o					
			bout/offices/list/ope/heer					
	Academic Resources	Unpaid student	Room and board	Enrollment declines,	Supported research			

	ESF - ESF	Reporting - HEER - 55	6857621 - Year Two -	-
Estimated Amount \$ 0.00	accounts receivable or other student account debts (including tuition, fees, and institutional charges) Estimated Amount \$ 521,064.00	Estimated Amount \$ 359,083.00	including reduced tuition, fees and institutiona charges Estimated Amoun \$ 11,139,897.4	l t
Summer terr and camps	ns Auxiliary sources		elled ary events	Disruption of food service
Estimated Amount \$ 0.00	Estimated Amo \$ 0.00	ount Estimate \$ 0.00	ed Amount	Estimated Amount \$ 0.00
Dormitory services Estimated Amount \$ 0.00	Childcare services Estimated Amo \$ 0.00	venue extern such a recep confe (other facilit assoc sectar instru religio	iated with	Bookstore revenue Estimated Amount \$ 0.00
Parking reve	nue Lease rev	enue Royal	ties	Other operating
				revenue

Estimated Amount \$0.00

Estimated Amount

\$0.00

revenue

Estimated Amount \$0.00

Total (a)(1) lost revenue funds

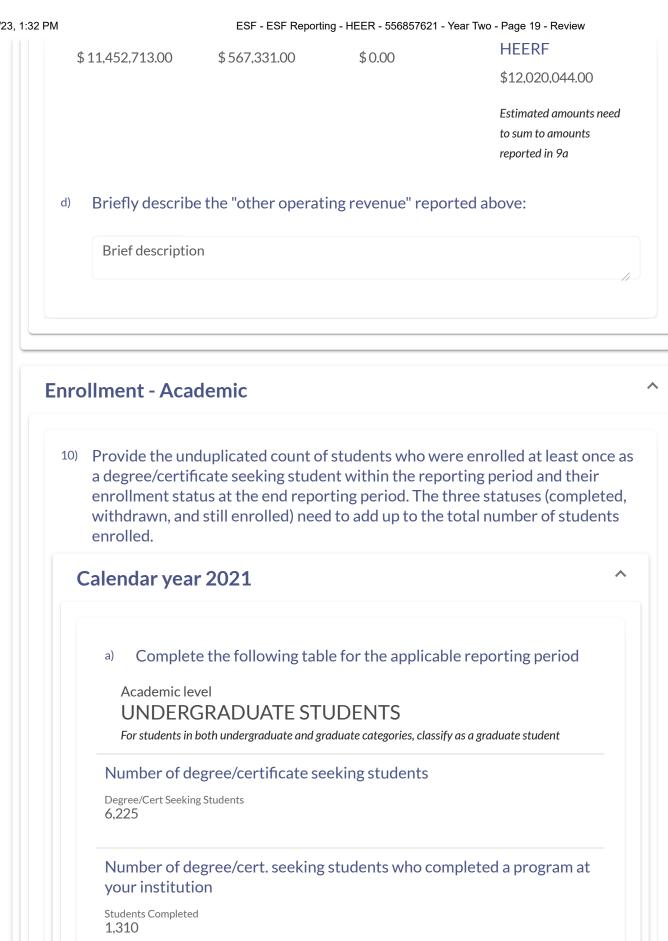
Total (a)(2) lost revenue funds

Total (a)(3) lost revenue funds

Estimated Amount

\$0.00

TOTAL LOST REVENUE



Number of degree/cert. seeking students who did not complete but were still enrolled at your institution

Students Did Not Complete 3,114

Number of degree/cert. seeking students who did not complete and withdrew from your institution

Students Withdrew 1,801

Academic level GRADUATE STUDENTS

For students in both undergraduate and graduate categories, classify as a graduate student

Number of degree/certificate seeking students

Degree/Cert Seeking Students 449

Number of degree/cert. seeking students who completed a program at your institution

Students Completed 150

Number of degree/cert. seeking students who did not complete but were still enrolled at your institution

Students Did Not Complete 243

Number of degree/cert. seeking students who did not complete and withdrew from your institution

Students Withdrew 56

Pell grant status (undergraduates only) PELL GRANT RECIPIENTS

Designate the student as a Pell grant recipient if the student was a Pell grant recipient at any time within the applicable reporting period

Number of degree/certificate seeking students

Degree/Cert Seeking Students 2,929

Number of degree/cert. seeking students who completed a program at your institution

Students Completed 561

Number of degree/cert. seeking students who did not complete but were still enrolled at your institution

Students Did Not Complete 1,579

Number of degree/cert. seeking students who did not complete and withdrew from your institution

Students Withdrew 789

Pell grant status (undergraduates only) NON-PELL GRANT RECIPIENTS

Designate the student as a Pell grant recipient if the student was a Pell grant recipient at any time within the applicable reporting period

Number of degree/certificate seeking students

Degree/Cert Seeking Students 3,296

Number of degree/cert. seeking students who completed a program at your institution

Students Completed 749

Number of degree/cert. seeking students who did not complete but were still enrolled at your institution

Students Did Not Complete 1,535

Number of degree/cert. seeking students who did not complete and withdrew from your institution

Students Withdrew 1,012

Enrollment intensity **PART-TIME**

For students who had multiple enrollment intensities, classify as full-time

Number of degree/certificate seeking students

Degree/Cert Seeking Students 3,709

Number of degree/certificate seeking students who completed a program at your institution

Students Completed 669

Number of degree/certificate seeking students who did not complete but were still enrolled at your institution (i.e., last enrollment record at the end of the reporting period is not a withdraw record)

Students Did Not Complete 1,617

Number of degree/certificate seeking students who did not complete and withdrew from your institution (i.e., no completion record and the last enrollment record at the end of the reporting period is a withdraw record)

Students Withdrew 1,423

Enrollment intensity **FULL-TIME** For students who had multiple enrollment intensities, classify as full-time

Number of degree/certificate seeking students

Degree/Cert Seeking Students 2,965

Number of degree/certificate seeking students who completed a program at your institution

Students Completed 791

Number of degree/certificate seeking students who did not complete but were still enrolled at your institution (i.e., last enrollment record at the end of the reporting period is not a withdraw record)

Students Did Not Complete 1,740

Number of degree/certificate seeking students who did not complete and withdrew from your institution (i.e., no completion record and the last enrollment record at the end of the reporting period is a withdraw record)

 \wedge

Students Withdrew 434

Calendar year 2020

b) Complete the following table

This table provides a historical comparison point for the current reporting period and since it is historical information it does not have to be updated on an annual basis. Institutions should submit responses in the early 2022 data collection process. However, if institutions need more time, they can submit responses in the early 2023 data collection process

Academic level UNDERGRADUATE STUDENTS

For students in both undergraduate and graduate categories, classify as a graduate student

Number of degree/certificate seeking students

Degree/Cert Seeking Students 7,838

Number of degree/cert. seeking students who completed a program at your institution

Students Completed 1,781

Number of degree/cert. seeking students who did not complete but were still enrolled at your institution

Students Did Not Complete 3,918

Number of degree/cert. seeking students who did not complete and withdrew from your institution

Students Withdrew 2,139

Academic level GRADUATE STUDENTS

For students in both undergraduate and graduate categories, classify as a graduate student

Number of degree/certificate seeking students

Degree/Cert Seeking Students 511

Number of degree/cert. seeking students who completed a program at your institution

Students Completed 153

Number of degree/cert. seeking students who did not complete but were still enrolled at your institution

Students Did Not Complete 291

Number of degree/cert. seeking students who did not complete and withdrew from your institution

Students Withdrew 67

Pell grant status (undergraduates only) PELL GRANT RECIPIENTS

Designate the student as a Pell grant recipient if the student was a Pell grant recipient at any time within the applicable reporting period

Number of degree/certificate seeking students

Degree/Cert Seeking Students 3,886

Number of degree/cert. seeking students who completed a program at your institution

Students Completed 856

Number of degree/cert. seeking students who did not complete but were still enrolled at your institution

Students Did Not Complete 2,099

Number of degree/cert. seeking students who did not complete and withdrew from your institution

Students Withdrew 931

Pell grant status (undergraduates only) NON-PELL GRANT RECIPIENTS

Designate the student as a Pell grant recipient if the student was a Pell grant recipient at any time within the applicable reporting period

Number of degree/certificate seeking students

Degree/Cert Seeking Students 3,952

Number of degree/cert. seeking students who completed a program at your institution

Students Completed 925

Number of degree/cert. seeking students who did not complete but were still enrolled at your institution

Students Did Not Complete 1,819

Number of degree/cert. seeking students who did not complete and withdrew from your institution

Students Withdrew 1,208

Enrollment intensity **PART-TIME**

For students who had multiple enrollment intensities, classify as full-time

Number of degree/certificate seeking students

Degree/Cert Seeking Students 4,554

Number of degree/certificate seeking students who completed a program at your institution

Students Completed 939

Number of degree/certificate seeking students who did not complete but were still enrolled at your institution (i.e., last enrollment record at the end of the reporting period is not a withdraw record)

Students Did Not Complete 1,961

Number of degree/certificate seeking students who did not complete and withdrew from your institution (i.e., no completion record and the last enrollment record at the end of the reporting period is a withdraw record)

Students Withdrew 1,654

Enrollment intensity

FULL-TIME

For students who had multiple enrollment intensities, classify as full-time

Number of degree/certificate seeking students

Degree/Cert Seeking Students 3,795

Number of degree/certificate seeking students who completed a program at your institution

Students Completed 995

Number of degree/certificate seeking students who did not complete but were still enrolled at your institution (i.e., last enrollment record at the end of the reporting period is not a withdraw record)

Students Did Not Complete 2,248

Number of degree/certificate seeking students who did not complete and withdrew from your institution (i.e., no completion record and the last enrollment record at the end of the reporting period is a withdraw record)

Students Withdrew 552

Calendar year 2019

~

c) Complete the following table

This table provides a historical comparison point for the current reporting period and since it is historical information it does not have to be updated on an annual basis. Institutions should

ESF - ESF Reporting - HEER - 556857621 - Year Two - Page 19 - Review

submit responses in the early 2022 data collection process. However, if institutions need more time, they can submit responses in the early 2023 data collection process

Academic level

UNDERGRADUATE STUDENTS

For students in both undergraduate and graduate categories, classify as a graduate student

Number of degree/certificate seeking students

Degree/Cert Seeking Students 9,511

Number of degree/cert. seeking students who completed a program at your institution

Students Completed 1,929

Number of degree/cert. seeking students who did not complete but were still enrolled at your institution

Students Did Not Complete 5,024

Number of degree/cert. seeking students who did not complete and withdrew from your institution

Students Withdrew 2,558

Academic level GRADUATE STUDENTS

For students in both undergraduate and graduate categories, classify as a graduate student

Number of degree/certificate seeking students

Degree/Cert Seeking Students 509

Number of degree/cert. seeking students who completed a program at your institution

Students Completed 117

Number of degree/cert. seeking students who did not complete but were still enrolled at your institution

Students Did Not Complete 304

Number of degree/cert. seeking students who did not complete and withdrew from your institution

Students Withdrew 88

Pell grant status (undergraduates only) PELL GRANT RECIPIENTS

Designate the student as a Pell grant recipient if the student was a Pell grant recipient at any time within the applicable reporting period

Number of degree/certificate seeking students

Degree/Cert Seeking Students 5,043

Number of degree/cert. seeking students who completed a program at your institution

Students Completed 936

Number of degree/cert. seeking students who did not complete but were still enrolled at your institution

Students Did Not Complete 2,830

Number of degree/cert. seeking students who did not complete and withdrew from your institution

Students Withdrew 1,277

Pell grant status (undergraduates only) NON-PELL GRANT RECIPIENTS

Designate the student as a Pell grant recipient if the student was a Pell grant recipient at any time within the applicable reporting period

Number of degree/certificate seeking students

Degree/Cert Seeking Students 4,468

Number of degree/cert. seeking students who completed a program at your institution

Students Completed 993 Number of degree/cert. seeking students who did not complete but

were still enrolled at your institution

Students Did Not Complete 2,194

Number of degree/cert. seeking students who did not complete and withdrew from your institution

Students Withdrew 1,281

Enrollment intensity **PART-TIME** For students who had multiple enrollment intensities, classify as full-time

Number of degree/certificate seeking students

Degree/Cert Seeking Students 5,374

Number of degree/certificate seeking students who completed a program at your institution

Students Completed 1,000

Number of degree/certificate seeking students who did not complete but were still enrolled at your institution (i.e., last enrollment record at the end of the reporting period is not a withdraw record)

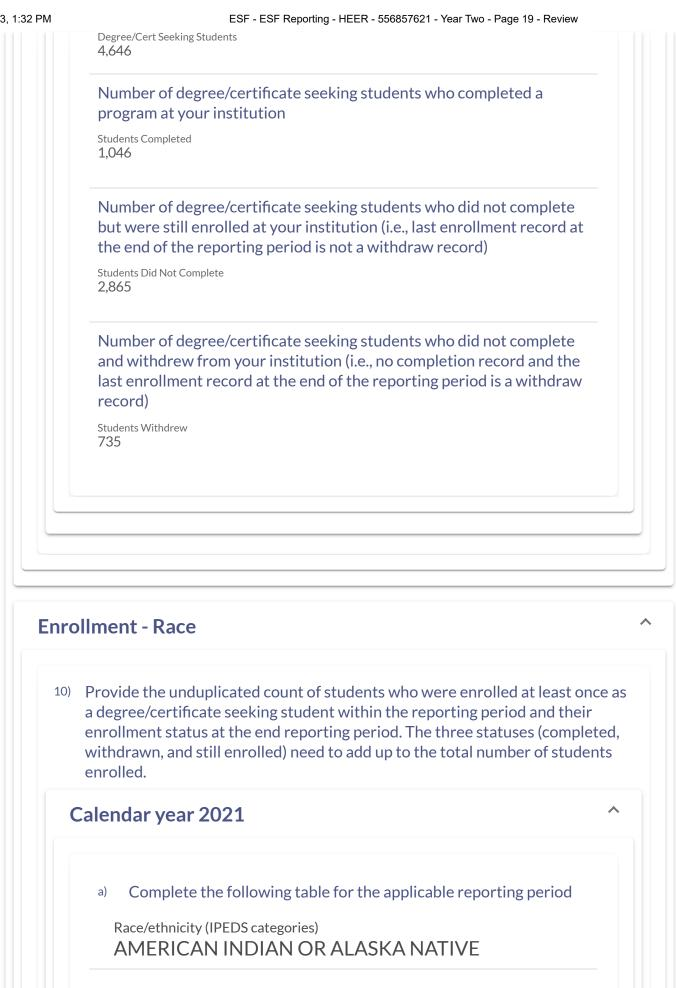
Students Did Not Complete 2,463

Number of degree/certificate seeking students who did not complete and withdrew from your institution (i.e., no completion record and the last enrollment record at the end of the reporting period is a withdraw record)

Students Withdrew 1,911

Enrollment intensity **FULL-TIME** For students who had multiple enrollment intensities, classify as full-time

Number of degree/certificate seeking students



Degree/Cert Seeking Student	S
Students Completed	
3	

Students Did Not Complete 11

Students Withdrew 8

Race/ethnicity (IPEDS categories) ASIAN

Degree/Cert Seeking Students 106

Students Completed 20

Students Did Not Complete 62

Students Withdrew 24

Race/ethnicity (IPEDS categories) BLACK OR AFRICAN AMERICAN

Degree/Cert Seeking Students 715

Students Completed 118

 $\begin{array}{c} \text{Students Did Not Complete}\\ 336 \end{array}$

Students Withdrew 261

Race/ethnicity (IPEDS categories) HISPANIC/LATINO

Degree/Cert Seekin		
41	4	
Students Did Not Co 92	omplete	
Students Withdrew		
66		
	(IPEDS categories) AWAIIAN OR OTHER P/	ACIFIC ISLANDER
Degree/Cert Seekin 9	g Students	
Students Completed 4	1	
Students Did Not Co 3	omplete	
Students Withdrew 2		
Race/ethnicity WHITE	(IPEDS categories)	
Degree/Cert Seekin 5,001	g Students	
Students Completed 1,155	1	
Students Did Not Co 2,540	omplete	
Students Withdrew 1,306		
	(IPEDS categories)	

Students Completed 113

Students Did Not Complete 290

Students Withdrew 169

Race/ethnicity (IPEDS categories) RACE/ETHNICITY UNKNOWN

Degree/Cert Seeking Students 50

Students Completed 6

 $\begin{array}{c} \text{Students Did Not Complete} \\ \textbf{23} \end{array}$

Students Withdrew 21

Race/ethnicity (IPEDS categories) NONRESIDENT ALIEN

Degree/Cert Seeking Students 0

 $\begin{array}{c} \text{Students Completed} \\ 0 \end{array}$

 $\begin{array}{c} \text{Students Did Not Complete} \\ 0 \end{array}$

Students Withdrew $\mathbf{0}$

Calendar year 2020

 \wedge

b) Complete the following table

This table provides a historical comparison point for the current reporting period and since it is historical information it does not have to be updated on an annual basis. Institutions should submit responses in the early 2022 data collection process. However, if institutions need more time, they can submit responses in the early 2023 data collection process

Race/ethnicity (IPEDS categories) AMERICAN INDIAN OR ALASKA NATIVE

Degree/Cert Seeking Students 39

Students Completed 15

Students Did Not Complete 10

Students Withdrew 14

Race/ethnicity (IPEDS categories)

Degree/Cert Seeking Students 125

Students Completed 38

Students Did Not Complete 61

Students Withdrew 26

Race/ethnicity (IPEDS categories) BLACK OR AFRICAN AMERICAN

Degree/Cert Seeking Students 923

Students Completed 185

 $\begin{array}{c} \text{Students Did Not Complete} \\ 403 \end{array}$

Students Withdrew 335

Race/ethnicity (IPEDS categories) HISPANIC/LATINO

Degree/Cert Seeking Students 238

Students Completed 67

Students Did Not Complete 117

Students Withdrew 54

Race/ethnicity (IPEDS categories) NATIVE HAWAIIAN OR OTHER PACIFIC ISLANDER

Degree/Cert Seeking Students 9

Students Completed 2

Students Did Not Complete 4

Race/ethnicity (IPEDS categories) WHITE

Degree/Cert Seeking Students 6,195

Students Completed 1,502

Students Did Not Complete 3,192

Students Withdrew 1,501

Race/ethnicity (IPEDS categories) TWO OR MORE RACES

Degree/Cert Seeking Students 795

Students Completed 113

Students Did Not Complete 411

Students Withdrew 271

Race/ethnicity (IPEDS categories) RACE/ETHNICITY UNKNOWN

Degree/Cert Seeking Students 25

Students Completed 12

Students Did Not Complete 11

Students Withdrew 2

Race/ethnicity (IPEDS categories) NONRESIDENT ALIEN

Degree/Cert Seeking Students 0

	ESF - ESF Reporting - HEER - 556857621 - Year Two - Page 19 - Review Students Completed
	0
	Students Did Not Complete 0
	Students Withdrew O
Cale	ndar year 2019
	Complete the following table This table provides a historical comparison point for the current reporting period and since it is historical information it does not have to be updated on an annual basis. Institutions should submit responses in the early 2022 data collection process. However, if institutions need more time, they can submit responses in the early 2023 data collection process Race/ethnicity (IPEDS categories) AMERICAN INDIAN OR ALASKA NATIVE
	Degree/Cert Seeking Students 42
	Students Completed 5
	Students Did Not Complete 24
	Students Withdrew 13
	Race/ethnicity (IPEDS categories)
	ASIAN
	ASIAN Degree/Cert Seeking Students 156

Students Did Not Complete 87 Students Withdrew 43

Race/ethnicity (IPEDS categories) BLACK OR AFRICAN AMERICAN

Degree/Cert Seeking Students 1,086

Students Completed 175

 $\begin{array}{c} \text{Students Did Not Complete} \\ 528 \end{array}$

Students Withdrew 383

Race/ethnicity (IPEDS categories) HISPANIC/LATINO

Degree/Cert Seeking Students 305

Students Completed 50

Students Did Not Complete 165

Students Withdrew 90

Race/ethnicity (IPEDS categories) NATIVE HAWAIIAN OR OTHER PACIFIC ISLANDER

Degree/Cert Seeking Students **11**

Students Completed 3

Students Did Not Complete 7

Students Withdrew 1

Race/ethnicity (IPEDS categories) WHITE

Degree/Cert Seeking Students 7,648

Students Completed 1,715

Students Did Not Complete 4,100

Students Withdrew 1,833

Race/ethnicity (IPEDS categories) TWO OR MORE RACES

Degree/Cert Seeking Students 718

Students Completed 58

Students Did Not Complete 397

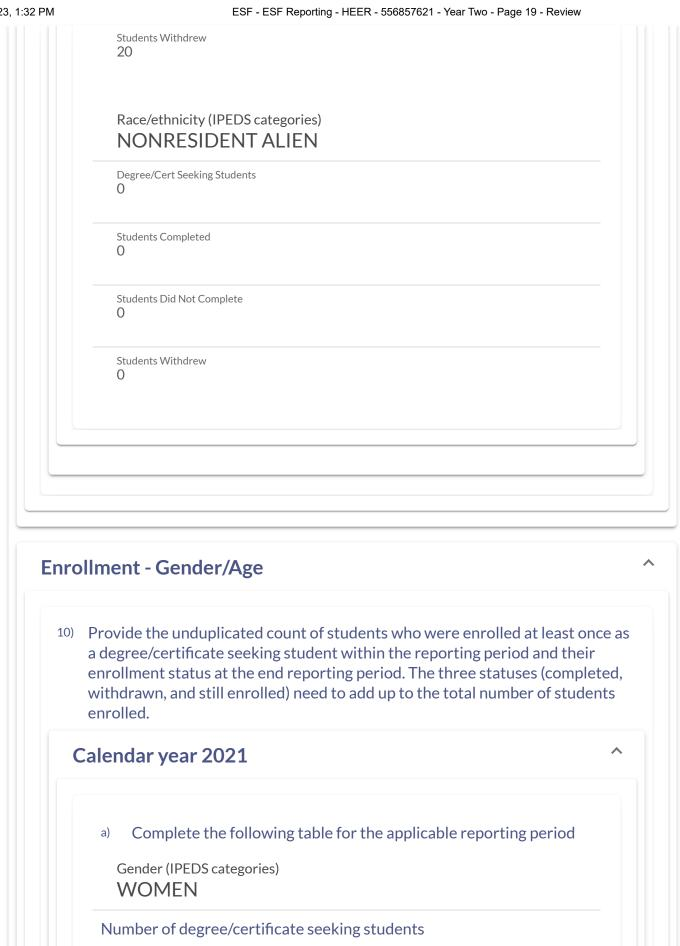
Students Withdrew 263

Race/ethnicity (IPEDS categories) RACE/ETHNICITY UNKNOWN

Degree/Cert Seeking Students 54

Students Completed 14

Students Did Not Complete 20



https://covid-relief-data.ed.gov/collection/form/heer/556857621/2021/review

4,894

Degree/Cert Seeking Students

Number of degree/certificate seeking students who completed a program at your institution

Students Completed 1,053

Number of degree/certificate seeking students who did not complete but were still enrolled at your institution (i.e., last enrollment record at the end of the reporting period is not a withdraw record)

Students Did Not Complete 2,519

Number of degree/certificate seeking students who did not complete and withdrew from your institution (i.e., no completion record and the last enrollment record at the end of the reporting period is a withdraw record)

Students Withdrew 1,322

Gender (IPEDS categories) MEN

Number of degree/certificate seeking students

Degree/Cert Seeking Students 1,780

Number of degree/certificate seeking students who completed a program at your institution

Students Completed 407

Number of degree/certificate seeking students who did not complete but were still enrolled at your institution (i.e., last enrollment record at the end of the reporting period is not a withdraw record)

Students Did Not Complete 838

Number of degree/certificate seeking students who did not complete and withdrew from your institution (i.e., no completion record and the last enrollment record at the end of the reporting period is a withdraw record)

Students Withdrew 535

Age (IPEDS categories) AGES 25 AND OLDER

Number of degree/certificate seeking students

Degree/Cert Seeking Students 3,716

Number of degree/certificate seeking students who completed a program at your institution

Students Completed 961

Number of degree/certificate seeking students who did not complete but were still enrolled at your institution (i.e., last enrollment record at the end of the reporting period is not a withdraw record)

Students Did Not Complete 1,769

Number of degree/certificate seeking students who did not complete and withdrew from your institution (i.e., no completion record and the last enrollment record at the end of the reporting period is a withdraw record)

Students Withdrew 986

Age (IPEDS categories) AGES 24 AND YOUNGER

Number of degree/certificate seeking students

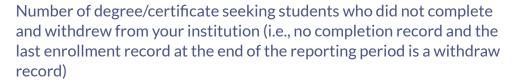
Degree/Cert Seeking Students 2,958

Number of degree/certificate seeking students who completed a program at your institution

Students Completed 499

Number of degree/certificate seeking students who did not complete but were still enrolled at your institution (i.e., last enrollment record at the end of the reporting period is not a withdraw record)

Students Did Not Complete 1,588



Students Withdrew 871

Age (IPEDS categories) AGE NOT AVAILABLE IN ADMINISTRATIVE RECORDS (E.G., IPEDS, FAFSA, ETC.)

Number of degree/certificate seeking students

Degree/Cert Seeking Students 0

Number of degree/certificate seeking students who completed a program at your institution

 $\begin{array}{c} \text{Students Completed} \\ 0 \end{array}$

Number of degree/certificate seeking students who did not complete but were still enrolled at your institution (i.e., last enrollment record at the end of the reporting period is not a withdraw record)

 $\begin{array}{c} \text{Students Did Not Complete} \\ 0 \end{array}$

Number of degree/certificate seeking students who did not complete and withdrew from your institution (i.e., no completion record and the last enrollment record at the end of the reporting period is a withdraw record)

Students Withdrew 0

Calendar year 2020

^

b) Complete the following table

ESF - ESF Reporting - HEER - 556857621 - Year Two - Page 19 - Review

This table provides a historical comparison point for the current reporting period and since it is historical information it does not have to be updated on an annual basis. Institutions should submit responses in the early 2022 data collection process. However, if institutions need more Gender the Early Early Early Early Early 2023 data collection process WOMEN

Number of degree/certificate seeking students enrolled during the calendar year

Degree/Cert Seeking Students 6,062

Number of degree/certificate seeking students who completed a program at your institution during the calendar year

Students Completed 1,407

Number of degree/certificate seeking students who did not complete calendar year but were still enrolled at your institution (i.e., last enrollment record at the end of the calendar year is not a withdraw record)

Students Did Not Complete 3,067

Number of degree/certificate seeking students who did not complete calendar year and withdrew from your institution (i.e., no completion record and the last enrollment record at the end of the calendar year is a withdraw record)

Students Withdrew 1,588

Gender (IPEDS categories) MEN

Number of degree/certificate seeking students enrolled during the calendar year

Degree/Cert Seeking Students 2,287

Number of degree/certificate seeking students who completed a program at your institution during the calendar year

Students Completed 527

Number of degree/certificate seeking students who did not complete calendar year but were still enrolled at your institution (i.e., last enrollment record at the end of the calendar year is not a withdraw record)

Students Did Not Complete 1,142

Number of degree/certificate seeking students who did not complete calendar year and withdrew from your institution (i.e., no completion record and the last enrollment record at the end of the calendar year is a withdraw record)

Students Withdrew 618

Age (IPEDS categories) AGES 25 AND OLDER

Number of degree/certificate seeking students enrolled during the calendar year

Degree/Cert Seeking Students 4,657

Number of degree/certificate seeking students who completed a program at your institution during the calendar year

Students Completed 1,226

Number of degree/certificate seeking students who did not complete calendar year but were still enrolled at your institution (i.e., last enrollment record at the end of the calendar year is not a withdraw record)

```
Students Did Not Complete 2,273
```

Number of degree/certificate seeking students who did not complete calendar year and withdrew from your institution (i.e., no completion record and the last enrollment record at the end of the calendar year is a withdraw record)

Students Withdrew 1,158

Age (IPEDS categories) AGES 24 AND YOUNGER

Number of degree/certificate seeking students enrolled during the calendar year

Degree/Cert Seeking Students 3,692

Number of degree/certificate seeking students who completed a program at your institution during the calendar year

Students Completed 708

Number of degree/certificate seeking students who did not complete calendar year but were still enrolled at your institution (i.e., last enrollment record at the end of the calendar year is not a withdraw record)

Students Did Not Complete 1,936

Number of degree/certificate seeking students who did not complete calendar year and withdrew from your institution (i.e., no completion record and the last enrollment record at the end of the calendar year is a withdraw record)

Students Withdrew 1,048

Age (IPEDS categories) AGE NOT AVAILABLE IN ADMINISTRATIVE RECORDS (E.G., IPEDS, FAFSA, ETC.)

Number of degree/certificate seeking students enrolled during the calendar year

Degree/Cert Seeking Students 0

Number of degree/certificate seeking students who completed a program at your institution during the calendar year

Students Completed 0

Number of degree/certificate seeking students who did not complete calendar year but were still enrolled at your institution (i.e., last

enrollment record at the end of the calendar year is not a withdraw record) Students Did Not Complete

Number of degree/certificate seeking students who did not complete calendar year and withdrew from your institution (i.e., no completion record and the last enrollment record at the end of the calendar year is a withdraw record)

Students Withdrew 0

Calendar year 2019

c) Complete the following table

This table provides a historical comparison point for the current reporting period and since it is historical information it does not have to be updated on an annual basis. Institutions should submit responses in the early 2022 data collection process. However, if institutions need more time, they can submit responses in the early 2023 data collection process

Gender (IPEDS categories)
WOMEN

Number of degree/certificate seeking students enrolled during the calendar year

Degree/Cert Seeking Students 7,145

Number of degree/certificate seeking students who completed a program at your institution during the calendar year

Students Completed 1,440

Number of degree/certificate seeking students who did not complete calendar year but were still enrolled at your institution (i.e., last enrollment record at the end of the calendar year is not a withdraw record)

Students Did Not Complete 3,860

 \wedge

Number of degree/certificate seeking students who did not complete calendar year and withdrew from your institution (i.e., no completion record and the last enrollment record at the end of the calendar year is a withdraw record)

Students Withdrew 1,845

Gender (IPEDS categories) MEN

Number of degree/certificate seeking students enrolled during the calendar year

Degree/Cert Seeking Students 2,875

Number of degree/certificate seeking students who completed a program at your institution during the calendar year

Students Completed 606

Number of degree/certificate seeking students who did not complete calendar year but were still enrolled at your institution (i.e., last enrollment record at the end of the calendar year is not a withdraw record)

Students Did Not Complete 1,468

Number of degree/certificate seeking students who did not complete calendar year and withdrew from your institution (i.e., no completion record and the last enrollment record at the end of the calendar year is a withdraw record)

Students Withdrew 801

Age (IPEDS categories) AGES 25 AND OLDER

Number of degree/certificate seeking students enrolled during the calendar year

Degree/Cert Seeking Students 5,564

Number of degree/certificate seeking students who completed a program at your institution during the calendar year

Students Completed 1,273

Number of degree/certificate seeking students who did not complete calendar year but were still enrolled at your institution (i.e., last enrollment record at the end of the calendar year is not a withdraw record)

Students Did Not Complete 2,852

Number of degree/certificate seeking students who did not complete calendar year and withdrew from your institution (i.e., no completion record and the last enrollment record at the end of the calendar year is a withdraw record)

Students Withdrew 1,439

Age (IPEDS categories) AGES 24 AND YOUNGER

Number of degree/certificate seeking students enrolled during the calendar year

Degree/Cert Seeking Students 4,456

Number of degree/certificate seeking students who completed a program at your institution during the calendar year

Students Completed 773

Number of degree/certificate seeking students who did not complete calendar year but were still enrolled at your institution (i.e., last enrollment record at the end of the calendar year is not a withdraw record)

Students Did Not Complete 2,476

Number of degree/certificate seeking students who did not complete calendar year and withdrew from your institution (i.e., no completion record and the last enrollment record at the end of the calendar year is a withdraw record)

Students Withdrew 1,207

Age (IPEDS categories) AGE NOT AVAILABLE IN ADMINISTRATIVE RECORDS (E.G., IPEDS, FAFSA, ETC.)

Number of degree/certificate seeking students enrolled during the calendar year

Degree/Cert Seeking Students 0

Number of degree/certificate seeking students who completed a program at your institution during the calendar year

Students Completed 0

Number of degree/certificate seeking students who did not complete calendar year but were still enrolled at your institution (i.e., last enrollment record at the end of the calendar year is not a withdraw record)

 $\begin{array}{c} \text{Students Did Not Complete} \\ 0 \end{array}$

Number of degree/certificate seeking students who did not complete calendar year and withdrew from your institution (i.e., no completion record and the last enrollment record at the end of the calendar year is a withdraw record)

Students Withdrew 0

FTE Positions

¹¹⁾ Provide the number of full-time equivalent (FTE) positions as of the listed reporting dates by IPEDS categories. (The number of FTE positions includes all staff regardless of whether the position is funded by Federal, State, local, or other funds—including instructional and non-instructional staff and

contractors — and equals the sum of the number of full-time positions plu full-time equivalent of the number of part-time positions).Instructional StaffAn occupational category that is comprised of staff who are either: 1) Primarily Instruction or 2) Instruction or with research and/or public service. The intent of the Instructional Staff category is to include all individuals w primary occupation includes instruction at the institution.a)Full-timec)Full-timeequivalent (FTE)equivalent (FTE)equivalent (FTE)positions as ofpositions as ofpositions as ofNovember 1,November 1,November 1,	ombined
An occupational category that is comprised of staff who are either: 1) Primarily Instruction or 2) Instruction of with research and/or public service. The intent of the Instructional Staff category is to include all individuals we primary occupation includes instruction at the institution. a) Full-time c) Full-time equivalent (FTE) equivalent (FTE) equivalent (FTE) positions as of positions as of positions as of	
equivalent (FTE)equivalent (FTE)equivalent (Fpositions as ofpositions as ofpositions as of	
November 1, November 1, November 1 2018 2019 2020	of
684 559 439	
d) Full-time equivalent (FTE) positions as of November 1, 2021	
366	
Non-Instructional Staff	
a) Full-time b) Full-time c) Full-time equivalent (FTE) equivalent (FTE) equivalent (FTE) equivalent (FTE) positions as of positions as of positions as of positions as of 2018 2019 2020	of
452 376 290	
d) Full-time equivalent (FTE) positions as of November 1, 2021	
268	
Accreditor Approval	^
¹²⁾ Did your institution receive approval from your primary accreditor to of distance education after the start of the national emergency?	fer
 a) Did your institution receive temporary approval from your Yes No 	

tempor Higher L ^{d)} Are you does no within it	e the name of your ins ary and/or permaner earning Commission		-	ry acci
does no within it				
	accredited by an age have distance educa s scope of recognitio re relied on COVID-1 ies to offer distance on?	ation on and 19	Yes	No

Website Policies | API Documentation | Glossary | About the Data | Grantee Help | Data Download ED.gov